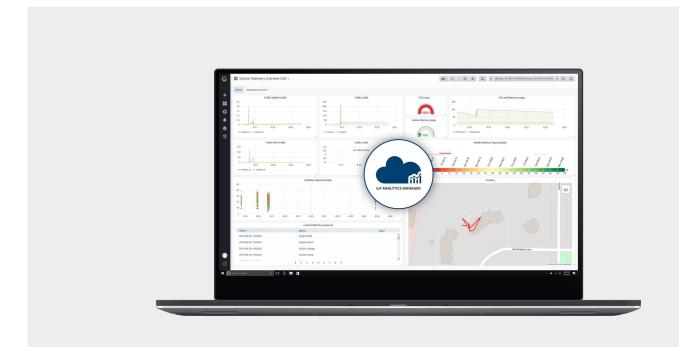


IoT Analytics Manager

Cloud-based platform for data visualization and analysis













IoT Analytics Manager

Cloud-based platform for data visualization and analysis

Key Features



Analysis and evalution charts



Storage and visualization of device and vehicle data



Drag and drop functionality



Live data monitoring



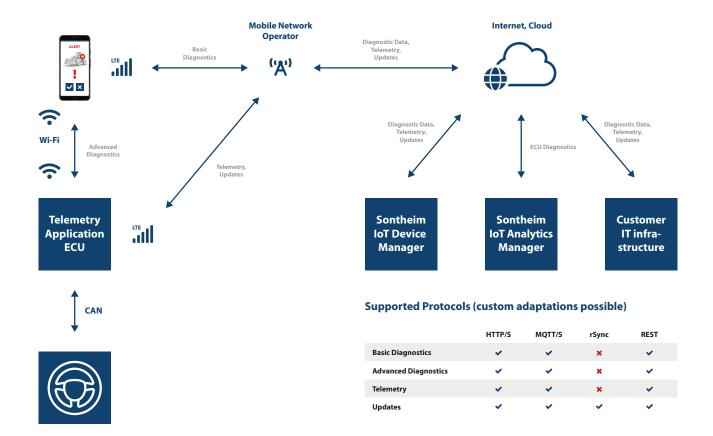
Configurable dashboards, widgets and histograms

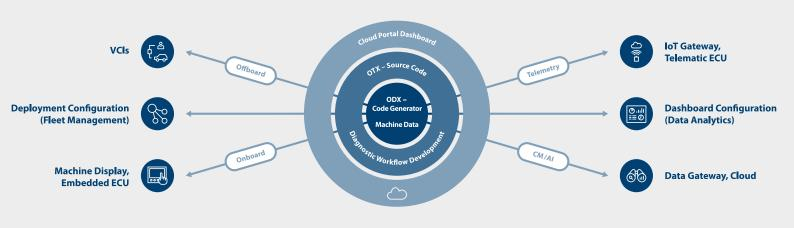


Individual configuration

The IoT Analytics Manager is a cloud-based tool for storing and visualizing your operational data (Big Data). OEM data can be analyzed and evaluated in various configurable dashboards, widgets and histograms. The amount of data and data traffic can be individually configured for different use cases. In addition, live data integration for real-time monitoring is possible, which can be individually configured by the customer.

The IoT Analytics Manager can be hosted on a server on the Sontheim side or seamlessly integrated into an existing customer infrastructure. Secure data transfer is ensured thanks to SSL/TLS certification and can even be extended according to individual customer requirements. IoT Analytics Manager can be branded OEM-specific. This allows the user to create different user levels, for viewing with different rights or for easy integration of sub supplier views.





Order information





Mobile Automation



Industrial Automation



Diagnostics



Connectivity

We are looking forward to your enquiry!

Sontheim Industrie Elektronik GmbH

Georg-Krug-Straße 2 D-87437 Kempten

Phone: +49 (0) 831 575900-0 Fax: +49 (0) 831 575900-72

Email: info@s-i-e.de

Sontheim Electronic Systems L.P.

201 West 2nd Street Davenport, IA 52801, USA Phone: +1 563 888 1471

Email: info@sontheim-esys.com

www.s-i-e.de